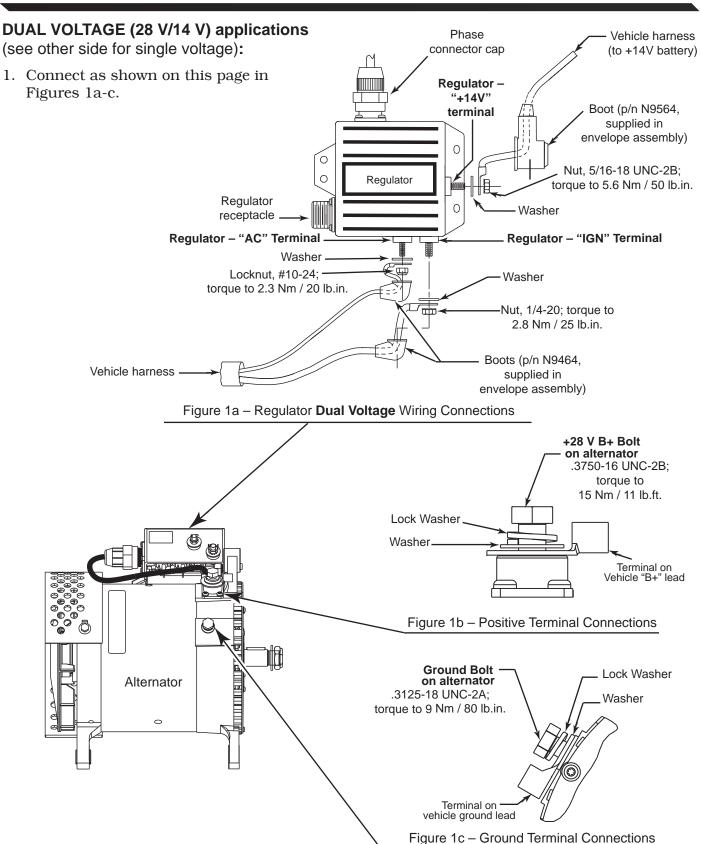


Page 1 of 2

## N1225 or N1387 Alternator with N3135 or N3225 Regulator

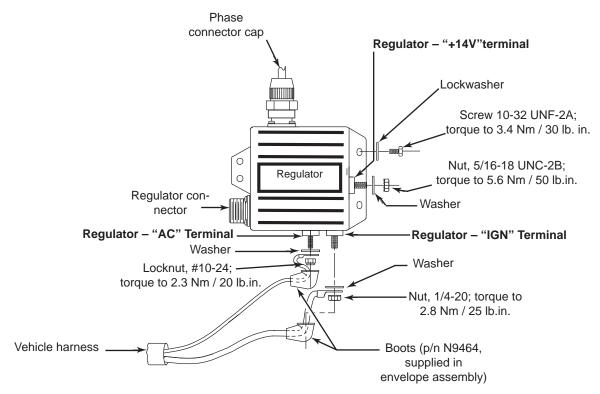
II225A

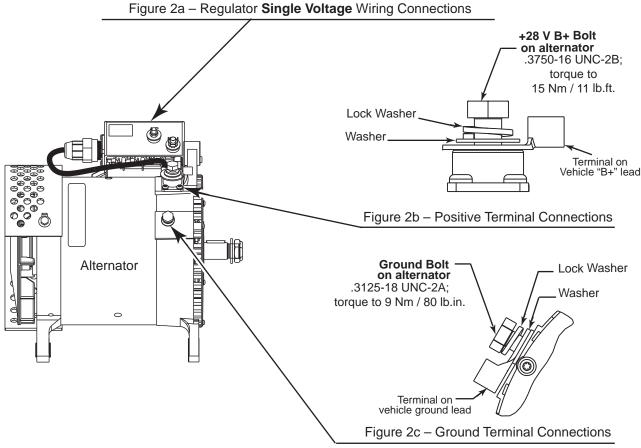
OEM Wiring Connections - Dual or Single Voltage
Installation Instructions



## SINGLE VOLTAGE (28 V) applications (see other side for dual voltage):

2. Connect as shown on this page in Figures 2a-c.





If you have questions about your alternator or any of these instructions, or if you need to locate a Factory Authorized Service Dealer, please contact us at:

C. E. Niehoff & Co. • 2021 Lee Street • Evanston, IL 60202 USA